



- 1. What is XBRL?
- 2. What does XBRL do?
- 3. Sustainability Disclosures:

Feedback Loops in Action



## What is "XBRL International"?

From Paper to Data


Not for Profit Standards Development

Freely Licensed for Everyone

22 Years Old

Public Interest Purpose

Open
Accountable
Global

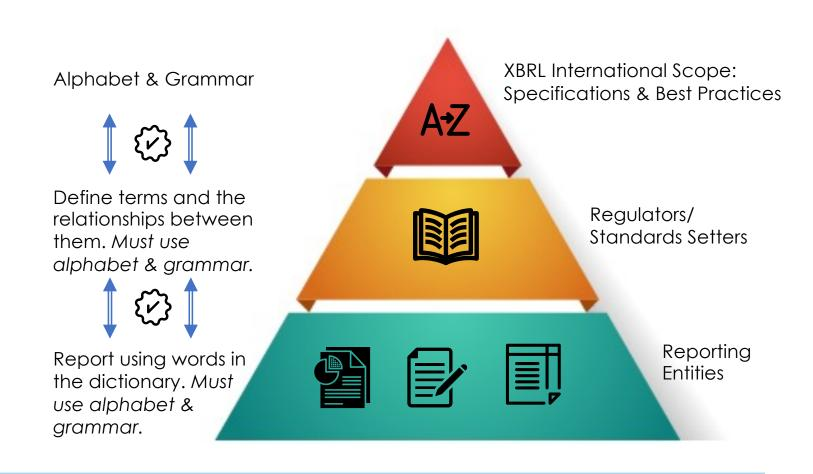






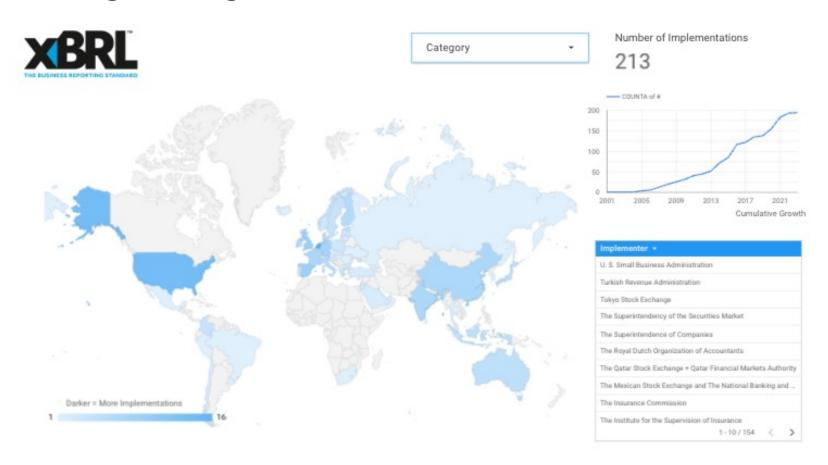
# An analogy...

- A flexible framework for digitisation of reports of any kind.
- Structured data powers analysis, discovery and insight.
- Corporate reports in particular are both complex and valuable.
- The XBRL standard provides a uniform way to prepare, file, publish and analyse this information.
- The framework can be used in a multitude of environments



## The 2020s are a global digital age

- 210+ Mandates
- 130+ Regulators
- 60+ Countries
- 25M+ Companies



Full details available at the XBRL Project Directory.





Source: filings.xbrl.org

Highlight ? ☐ XBRL Elements

1. Strategic Report 2. Governance 3. IFRS Financial Statements

4. Other Information



### **Fact Properties**













### **Our Climate-related Financial Disclosure** continued

	2022					2021
					Re-presented	
Operational emissions	UK	Overseas	Total	UK	Overseas <sup>1</sup>	Total <sup>1</sup>
Emissions					_	
Scope 1 (tCO <sub>2</sub> e)	6,550	1,976	8,526	8,870	1,724	10,594
Scope 2 (tCO₂e) - market-based	_	563	563	_	2,288	2,288
Scope 3 (tCO₂e)	3,172	1,697	4,869	1,072	582	1,654
Total emissions (tCO <sub>2</sub> e)	9,722	4,236	13,958	9,942	4,594	14,536
Carbon avoidance credits (tCO <sub>2</sub> e) <sup>2</sup>	(9,722)	(4,236)	(13,958)	(9,942)	(4,594)	(14,536)
Total net market-based emissions (tCO₂e)	_	_	-	_	_	_
Intensity ratios (market-based)						
Scope 1 and 2 - market-based emissions (tCO <sub>2</sub> e) / £ million GWP	0.46	0.54	0.48	0.58	0.97	0.66
Total market-based emissions (tCO₂e) / £ million GWP	0.69	0.90	0.74	0.65	1.11	0.75
Total market-based emissions (tCO <sub>2</sub> e) / employee	0.59	0.59	0.59	0.64	0.60	0.63
Location-based emissions (tCO₂e)						
Scope 1 (tCO₂e)	6,550	1,976	8,526	8,870	1,724	10,594
Scope 2 (tCO₂e) - location-based	5,024	2,813	7,837	5,912	3,517	9,429
Total Scope 1 and 2 location-based (tCO₂e)	11,574	4,789	16,363	14,782	5,241	20,023
Scope 3 (tCO₂e)	3,172	1,697	4,869	1,072	582	1,654
Total location-based (tCO₂e)	14,746	6,486	21,232	15,854	5,823	21,677
Intensity ratios (location-based)						
Scope 1 and 2 - location-based emissions (tCO $_2$ e) / £ million GWP	0.82	1.01	0.86	0.97	1.27	1.03
Total location-based emissions (tCO <sub>2</sub> e) / £ million GWP	1.04	1.37	1.12	1.04	1.41	1.12
Total location-based emissions (tCO <sub>2</sub> e) / employee	0.89	0.91	0.90	1.02	0.76	0.93
Energy consumption						
Energy consumption (MWh)	57,233	14,537	71,770	65,547	15,524	81,071

#### **Operational and financed emissions**

Scope 1 emissions relate to our operations excluding electricity usage. Scope 2 emissions relate to electricity usage of our operations. Scope 3 emissions relate to the value chain across 15 different categories. Aviva is engaged with



engage in activities linked to these categories

Category 2 - Capital goods, Category 4 - Upstream transportation and distribution, Category 8 - Upstream leased assets, Category 9 -Downstream transportation and distribution, Category 10 -Processing of sold goods, Category 11 - Use of sold products, Category 12 - End-of-life treatment of sold products, Category 13 - Downstream leased assets, Category 14 -Franchises

Included in Financed emissions

Category 15 - Investments

#### Concept

(direp) Emissions, direct, total

#### **Dimensions**

⊗ Reporting Region [Dimension] 

✓

**UK and Offshore** 

### **Properties**

**Date** 1 Jan 2021 to 31 Dec 2021

**Fact Value** 10,594 utr:t

Accuracy ones

> Scale Unscaled

No prior fact in this report Change

**Entity** 

YF0Y5B0IB8SM0ZFG9G81

direp:EmissionsDirectTotal Concept

http://xbrl.frc.org.uk/reports/...

**Taxonomy** 01-01/direp

< 1 of 1 >

✓ Anchoring

### Wider anchor

filings.xbrl.org fxo-20230926

Scope 1: Natural gas, fugitive emissions (leakage of gases from air conditioning and refrigeration systems), oil, and company-owned car

Scope 3: Includes certain Scope 3 categories for business travel (category 6) and grey fleet (private cars used for business) (category 6), waste (category 5) and water Location-based: A location-based method reflects the average emissions intensity of grids on which energy consumption occurs

Market-based: A market-based method reflects emissions from electricity that companies have purposefully chosen

In 2022 and 2021 we offset our residual carbon emissions from our Scope 2 market-based total as this takes account of the reduced emissions from our use of electricity from renewable sources. In 2020 and 2019 we offset Scope 2 location-based total. As at 1 March 2023, the 16,354 credits purchased in relation to the 2022 market-based emissions footprint were retired

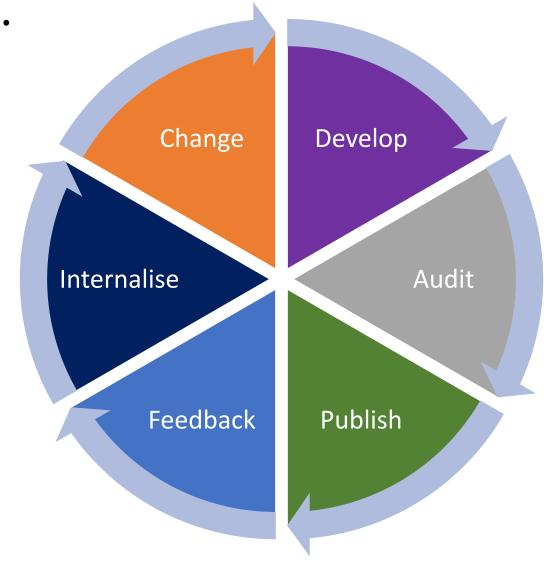
Includes Scopes 1 and 2 energy MWh and fuel from company car use





# Sustainability Disclosures...

- Mandatory <u>digital</u>, audited and comparable climate and sustainability disclosures represents a seismic shift.
- Brings this data to the C-Suite, often for the first time.
- The feedback loop, from investors, financiers, customers, suppliers and the public is what drives change.
- Want comprehensive, accurate, reliable tCO2e data over the next 5+ years?
- Remember that corporate reporting is an ocean liner!
- Economics drives change much more quickly.





Our purpose is to improve the accountability and transparency of business performance globally, by providing the open data exchange standard for business reporting.

Our standards are freely licensed. We operate in the public interest as a global not-for-profit.



Join Us xbrl.org





## Legal Notices

The information contained in this presentation represents the opinions of the speaker and may not represent the views of XBRL International, the Board of XBRL International or the consensus opinions of the XBRL Standards Board or Best Practices Board. Nothing in this presentation should be taken to be investment advice and all data representations are merely indicative. The reader should note that only XBRL Specifications that have reached Recommendation status are considered final and suitable for use in software and mission critical systems and must then be used in line with the XBRL International License Agreement. XBRL®, Inline XBRL™, Table Linkbase™ and the XBRL mark are Registered Trademarks or Trademarks of XBRL International Inc in the European Union, United States, China, Japan, India and internationally and may not be used without the permission of XBRL International, Inc including through its Trademark policies and agreements.

Copyright © 2001-2023 XBRL International Inc. All rights reserved. No part of this presentation file may be reproduced in any form or by any means without written permission from XBRL International Inc.

All graphics in this presentation are duly licensed from either Adobe Corporation or The Noun Project, or represent fair use for research use.. They may not ordinarily be reproduced.



